Graduation Research in Japanese Undergraduate Education: case of social sciences

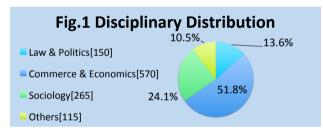
-Graduation Research (GR) is the culminating experience of undergraduate study.

Definitions -GR is done during the senior year with various types of faculty support.

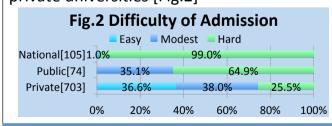
-GR takes place in courses named seminar, graduation thesis, graduation research...

Social Sciences in Japanese Universities

- -780 universities (86 national, 90 public, 604 private) in AY2017
- -More than 5,000 departments in total
- -1,100 departments of social sciences (Law & Politics, Commerce & Economics, Sociology, and Others) [Fig.1]



-2.89 million undergraduates in total
-32.3% of them enrolled in social sciences
-On average, 714 students in a department
(national 531, public 415, private 760)
-Wide range of difficulty of admission, esp. in
private universities [Fig.2]



% of Departments Requiring GR

- -In the post-war educational reform, GR became part of undergraduate curriculum
- -A slim majority (50.6%) require GR
- -40.0% of social sciences departments offer optional courses for GR
- -Departmental traits make a difference in the % of departments requiring GR [Table1]
 Sector: national & public > private
 Enrollment limit: small > large
 Discipline: others > law & politics
 Difficulty of admission: easy> hard

Table1 Result of Logistic Regression

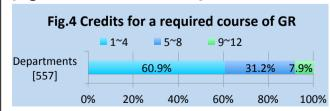
		-	U		
	В	SE	Wald	р	Exp(B)
Sector			64.402	.000	
national	2.136	.318	45.179	.000	8.468
public	2.384	.417	32.649	.000	10.853
Enrollment limit	002	.001	10.773	.001	.998
Discipline			34.606	.000	
law and politics	-1.409	.369	14.603	.000	.244
commerce & economics	031	.283	.012	.913	.969
sociology	.455	.309	2.161	.142	1.576
Difficulty of admission	056	.012		.000	.945
N=817, Negelkerke R ² =.284, Correct prediction 68.1%					

Workload for GR

-In general, undergraduates in Japanese universities devote their senior year to GR -A 2014 national survey revealed that a typical senior spent 9.2 hours/week for GR [Fig. 3 for the distribution]



-Japanese University Law mandates that...
One academic year = 35 weeks
One academic credit = 45 hours study
=>9.2 hours of work per week = 7.2 credits
-Average # of credits for GR is 5.3 credits
[Fig. 4 for the distribution]



-Students' work for GR is undervalued in terms of academic credits